Postal address: Phone: Fax: Email: Internet:

Delivery address: Mackenrodtstraße 14 36039 Fulda, Germany 36035 Fulda, Germany +49 661 6003-0 +49 661 6003-607 mail@jumo.net www.jumo.net

JUMO UK LTD JUMO House Temple Bank, Riverway Harlow, Essex, CM20 2DY, UK Phone: +44 1279 63 55 33 Fax: +44 1279 62 50 29 Email: sales@jumo.co.uk Internet: www.jumo.co.uk

JUMO Process Control, Inc. 6724 Joy Road East Syracuse, NY 13057, USA Phone: +1 315 437 5866 +1 315 437 5860 Fax: Email: info.us@jumo.net Internet: www.jumousa.com



Data Sheet 404753

Page 1/14

JUMO dTRANS p33

Pressure Transmitter or Level Probe for use in hazardous areas

Description

The pressure transmitter measures the pressure in both corrosive and non-corrosive gases, vapors, liquids and dusts. It operates on the piezoresistive measuring principle. The output signal is a DC current that is proportional to the input pressure.

The pressure transmitter fulfills the following requirements for equipment group II:

- In zone 1 and 2 areas with an explosion hazard arising from gas (Gas). The pressure connection (process connection) may, however, also be mounted on to zone 0.
- In zone 21 and 22 areas with an explosin hazard arising from dust (Dust). The pressure connection (process connection) may, however, also be mounted on to zone 20

The pressure transmitter can also be used as a level probe.

- Explosion group II, category 2G with extra code 406
- Explosion group II, category 1G with extra code 407

The device is certified according to EHEDG in the versions with process connections (clamp) DN 25, 32, 40 and 50 as well as VARIVENT.



Type 404753/000-xxx-405-504-20-61-1/000



Type 404753/000-xxx-405-504-20-61-1/000

Postal address: Phone: Fax: Email: Internet:

Delivery address: Mackenrodtstraße 14 36039 Fulda, Germany 36035 Fulda, Germany +49 661 6003-0 +49 661 6003-607 mail@jumo.net www.jumo.net

JUMO UK LTD JUMO House Temple Bank, Riverway Harlow, Essex, CM20 2DY, UK Phone: +44 1279 63 55 33 Fax: +44 1279 62 50 29 Email: sales@jumo.co.uk Internet: www.jumo.co.uk

JUMO Process Control, Inc. 6724 Joy Road East Syracuse, NY 13057, USA Phone: +1 315 437 5866 Fax: +1 315 437 5860 Email: info.us@jumo.net Internet: www.jumousa.com



Data Sheet 404753

Page 2/14

Approvals

	Designation	ATEX
({\Lag{k}x})	Testing agency	Eurofins Electric & Electronic Product Testing AG
	Certificate no.	SEV 09 ATEX 0140 X
	Inspection basis	EN IEC 60079-0:2018, EN 60079-11:2012, EN 60079-26:2015
	Mark	II 1/2G Ex ia IIC T6T4 Ga/Gb (without extra code 406 and 407), II 1/2D Ex ia IIIC T60 °CT100 °C Da/Db (without extra code 406 and 407), II 2G Ex ia IIC T6T4 Gb (with extra code 406), II 1G Ex ia IIB T6T4 Ga (with extra code 407)
	Valid for	Туре 404753
	Designation	UKEX
	Testing agency	Bureau Veritas
	Certificate no.	EPS 22 UKEX 1 371 X
	Inspection basis	EN IEC 60079-0:2018, EN 60079-11:2012, EN 60079-26:2015
	Mark	II 1/2G Ex ia IIC T6T4 Ga/Gb (without extra code 406 and 407), II 1/2D Ex ia IIIC T60 °CT100 °C Da/Db (without extra code 406 and 407), II 2G Ex ia IIC T6T4 Gb (with extra code 406), II 1G Ex ia IIB T6T4 Ga (with extra code 407)
	Valid for	Туре 404753
EHC Ex	Designation	EACEx
	Testing agency	ПрофиТест/ProfiTest
	Certificate no.	RU C-DE.HB07.B.00659/22
	Inspection basis	TP TC 012/2011
	Valid for	Type 404753 with extra code 240
GERTIFIED	Designation	EHEDG
EHEDG	Testing agency	Research Center Weihenstephan for Brewing and Food Quality
Mary and	Certificate no.	EL Class 1/EHEDG-C2000058
CLASS I	Inspection basis	EHEDG design specifications (Doc. 8 – Hygienic Design Principles)
		EHEDG tests for verifying ease of cleaning (Doc. 2, Third Edition, July 2004, updated June 2007)
	Valid for	Process connection 613 Clamping socket DN 25, DN 32, DN 40, with Tri-Clamp seal Combifit International B.V.
		Process connection 616 Clamping socket DN 50, with Tri-Clamp seal Combifit International B.V.
		Process connection 685 VARIVENT, type F, DN 32/25, with EPDM O-ring

Observe "Special conditions for safe use" in hazardous areas.

Certificates for approved device versions are available for download on the manufacturer's website.

Fax: Email: Internet:

Delivery address: Mackenrodtstraße 14 36039 Fulda, Germany Postal address: 36035 Fulda, Germany Phone: +49 661 6003-0 +49 661 6003-607 mail@jumo.net www.jumo.net

JUMO UK LTD JUMO House Temple Bank, Riverway Harlow, Essex, CM20 2DY, UK Phone: +44 1279 63 55 33 Fax: +44 1279 62 50 29 Email: sales@jumo.co.uk Internet: www.jumo.co.uk

JUMO Process Control, Inc. 6724 Joy Road East Syracuse, NY 13057, USA Phone: +1 315 437 5866 Fax: +1 315 437 5860 Email: info.us@jumo.net Internet: www.jumousa.com



Data Sheet 404753

Page 3/14

Technical data

Electrical data

Voltage supply	
Current	4 to 20 mA, two-wire
Voltage	DC 11 to 28 V (from intrinsically safe circuit) ^a
	$U_{max} \le 28 V$
	I _{K max} ≤ 120 mA
	Residual ripple: The voltage peaks must not go above or below the limits specified for the voltage supply.
Voltage supply influence	≤ 0.03 %/V
Max. current consumption	≤ 45 mA (at DC 24 V)

a Intrinsically safe circuit in conjunction with Ex-i Power supply/input isolating amplifier, type 707530

Measuring range and accuracy

Ambient temperature influence for measuring range 0.25 and 0.4 bar	
Zero point	≤ 0.03 %/K typical, ≤ 0.05 %/K max.
Measuring span (MSP)	≤ 0.02 %/K typical, ≤ 0.04 %/K max.
For measuring ranges from 0.6 bar	
Zero point	≤ 0.02 %/K typical, ≤ 0.04 %/K max.
Measuring span	≤ 0.02 %/K typical, ≤ 0.04 %/K max.
Deviation from characteristic line	≤ 0.5 % MSP (limit point setting)
Hysteresis	≤ 0.1 % MSP
Stability per year	≤ 0.5 % MSP
Zero signal offset	≤ 0.3 % MSP
Thermic hysteresis	
For measuring ranges ≤ 0.6 bar	≤ ±1 % MSP
For measuring ranges > 0.6 bar	≤ ±0.5 % MSP
Overload limit	
For measuring ranges < 100bar	4 times the measuring range end value
For measuring ranges ≥ 100 bar	2 times the measuring range end value
Burst pressure	10 times the measuring range end value, 2000 bar max.

Delivery address: Mackenrodtstraße 14 36039 Fulda, Germany Postal address: 36035 Fulda, Germany Phone: +49 661 6003-0 Fax: +49 661 6003-607 Email: mail@jumo.net Internet: www.jumo.net JUMO UK LTD JUMO House Temple Bank, Riverway Harlow, Essex, CM20 2DY, UK Phone: +44 1279 63 55 33 Fax: +44 1279 62 50 29 Email: sales@jumo.co.uk Internet: www.jumo.co.uk JUMO Process Control, Inc. 6724 Joy Road East Syracuse, NY 13057, USA Phone: +1 315 437 5866 Fax: +1 315 437 5860 Email: info.us@jumo.net Internet: www.jumousa.com



Data Sheet 404753

Page 4/14

Environmental influences

Ambient temperature	-40 to +85 °C
Medium temperature	
Standard	-40 to +85 °C
For type 404753/004	-40 to +200 °C ^a
With extra code 406	-40 to +70 °C
With extra code 407	-40 to +70 °C
Storage temperature	-40 to +85 °C
Vibration resistance	DIN IEC 68-2-6, DIN IEC 68-2-27
Mechanical vibration	Max. 10 g at 15 to 2000 Hz
Mechanical shock	100 g for 1 ms
Protection type	DIN EN 60529
With connector screwed on	IP65
With extra code 406	IP68
With extra code 407	IP68
Electromagnetic compatibility (EC)	DIN EN 61326-1:2013, DIN EN 61326-2-3:2013
Interference emission	Class B ^b
Interference immunity	Industrial requirements

^a For temperature specifications, see process connections front-flush.

^b The product is suitable for industrial use as well as for households and small businesses.

Mechanical features

Reference conditions	DIN 16086, DIN IEC 770/5.3		
Material			
Housing	Stainless steel 304		
Parts in contact with medium			
Standard	Stainless steel 316 L, 316 Ti		
For range ≥ 60 bar	Stainless steel 316 Ti, 630		
With extra code 406	Cable material PE (polyethylene), standard		
Weight	350 g with process connection G 1/2"		
Rated position			
Level probe	Vertical hanging		
Pressure transmitter	Vertical standing		
Mounting position			
Pressure transmitter	Any		

Postal address: Phone: Fax: Email: Internet:

Delivery address: Mackenrodtstraße 14 36039 Fulda, Germany 36035 Fulda, Germany +49 661 6003-0 +49 661 6003-607 mail@jumo.net www.jumo.net

JUMO UK LTD JUMO House Temple Bank, Riverway Harlow, Essex, CM20 2DY, UK Phone: +44 1279 63 55 33 Fax: +44 1279 62 50 29 Email: sales@jumo.co.uk Internet: www.jumo.co.uk

JUMO Process Control, Inc. 6724 Joy Road East Syracuse, NY 13057, USA Phone: +1 315 437 5866 Fax: +1 315 437 5860 Email: info.us@jumo.net Internet: www.jumousa.com

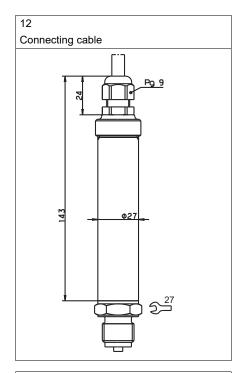


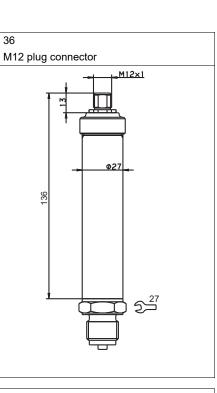
Data Sheet 404753

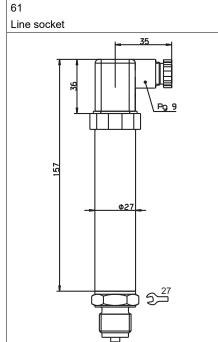
Page 5/14

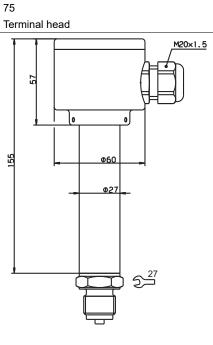
Dimensions

Device









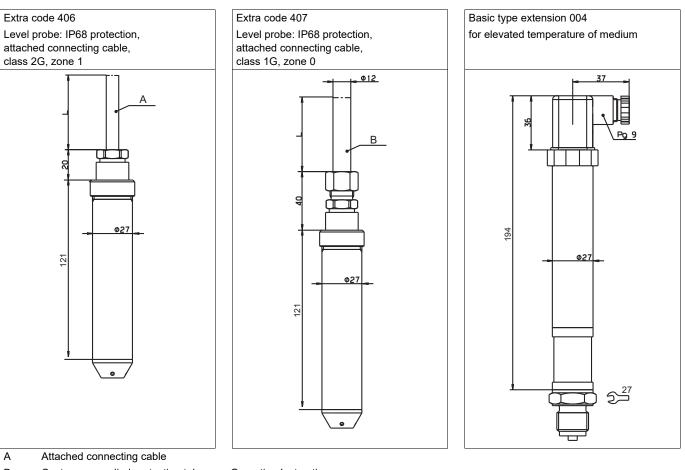
Delivery address:Mackenrodtstraße 14
36039 Fulda, GermanyPostal address:36035 Fulda, GermanyPhone:+49 661 6003-0Fax:+49 661 6003-607Email:mail@jumo.netInternet:www.jumo.net

JUMO UK LTD JUMO House Temple Bank, Riverway Harlow, Essex, CM20 2DY, UK Phone: +44 1279 63 55 33 Fax: +44 1279 62 50 29 Email: sales@jumo.co.uk Internet: www.jumo.co.uk JUMO Process Control, Inc. 6724 Joy Road East Syracuse, NY 13057, USA Phone: +1 315 437 5866 Fax: +1 315 437 5860 Email: info.us@jumo.net Internet: www.jumousa.com



Data Sheet 404753

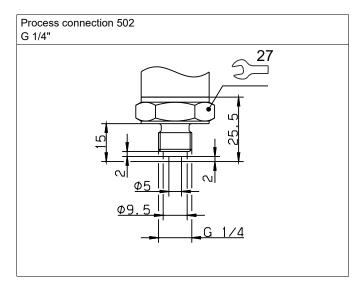
Page 6/14

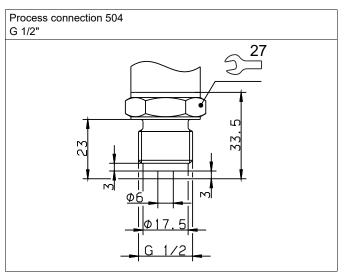


B Customer-supplied protection tube, see Operating Instructions

Process connections

Not front-flush





Delivery address: Mackenrodtstraße 14 36039 Fulda, Germany Postal address: 36035 Fulda, Germany Phone: +49 661 6003-0 Fax: +49 661 6003-607 Email: mail@jumo.net Internet: www.jumo.net

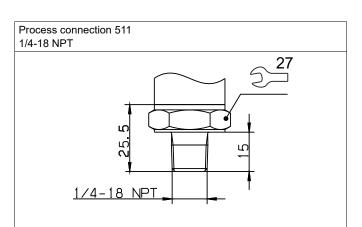
JUMO UK LTD JUMO House Temple Bank, Riverway Harlow, Essex, CM20 2DY, UK Phone: +44 1279 63 55 33 Fax: +44 1279 62 50 29 Email: sales@jumo.co.uk Internet: www.jumo.co.uk

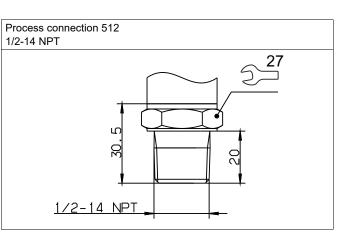
JUMO Process Control, Inc. 6724 Joy Road East Syracuse, NY 13057, USA Phone: +1 315 437 5866 Fax: +1 315 437 5860 Email: info.us@jumo.net Internet: www.jumousa.com

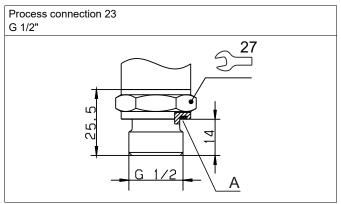


Data Sheet 404753

Page 7/14

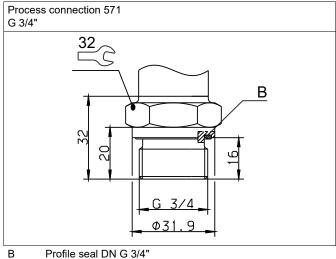




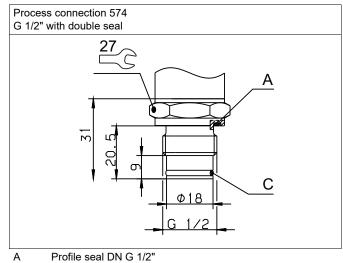


Profile seal ring DN G 1/2" А

Front-flush



Profile seal DN G 3/4"



Profile seal DN G 1/2"

С O-ring 14 × 1.78

Delivery address: Mackenrodtstraße 14 36039 Fulda, Germany Postal address: 36035 Fulda, Germany Phone: +49 661 6003-0 Fax: +49 661 6003-607 Email: mail@jumo.net Internet: www.jumo.net

JUMO UK LTD

JUMO House Temple Bank, Riverway Harlow, Essex, CM20 2DY, UK Phone: +44 1279 63 55 33 Fax: +44 1279 62 50 29 Email: sales@jumo.co.uk Internet: www.jumo.co.uk

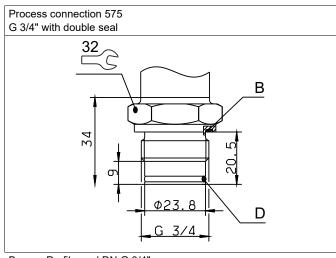
JUMO Process Control, Inc. 6724 Joy Road East Syracuse, NY 13057, USA Phone: +1 315 437 5866 Fax: +1 315 437 5860 Email:

info.us@jumo.net Internet: www.jumousa.com



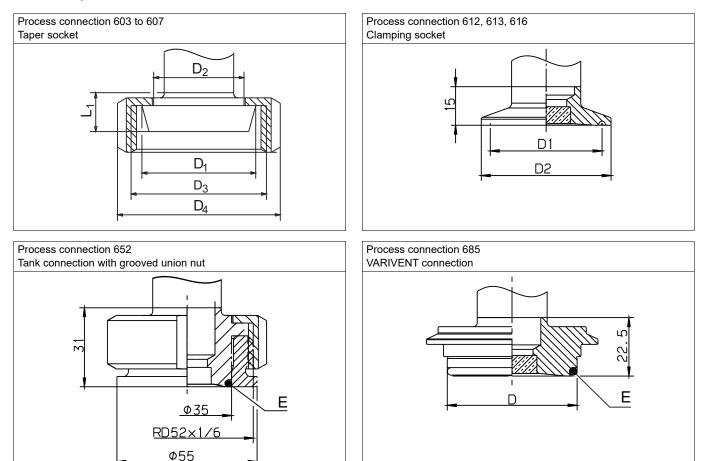
Data Sheet 404753

Page 8/14



В Profile seal DN G 3/4"

O-ring 20.35 × 1.78 D



Е

O-ring 44 × 2.5

D

Delivery address: Mackenrodtstraße 14 36039 Fulda, Germany Postal address: 36035 Fulda, Germany Phone: +49 661 6003-0 Fax: +49 661 6003-607 Email: mail@jumo.net Internet: www.jumo.net JUMO UK LTD JUMO House Temple Bank, Riverway Harlow, Essex, CM20 2DY, UK Phone: +44 1279 63 55 33 Fax: +44 1279 62 50 29 Email: sales@jumo.co.uk Internet: www.jumo.co.uk JUMO Process Control, Inc. 6724 Joy Road East Syracuse, NY 13057, USA Phone: +1 315 437 5866 Fax: +1 315 437 5860 Email: info.us@jumo.net Internet: www.jumousa.com



Data Sheet 404753

Page 9/14

Process connection	DN	ØD ₁	Ø D ₂	ØD3	Ø D ₄	L ₁
603	20	36.5	30	RD 44 × 1/6	54	13
604	25	44	35	RD 52 × 1/6	63	15
605	32	50	41	RD 58 × 1/6	70	15
606	40	56	48	RD 65 × 1/6	78	15
607	50	68.5	61	RD 78 × 1/6	92	16

Process connection	DN	ØD ₁	ØD2
612	20	27.5	34
613 ^a	25	43.5	50.5
616 ^a	50	56.5	64

^a Certified according to EHEDG

Process connection	DN	ØD	
685 ^a	25 to 30	50	
^a Certified according to EHEDG			

Process connection	Designation	Max. pressure	Temperature
571	G 3/4" front-flush	25 bar	-10 to +150 °C
	DIN EN ISO 228.1	40 bar	-10 to +100 °C
574	G 1/2" front-flush	25 bar	-10 to +150 °C
	with souble seal	40 bar	-10 to +100 °C
575	G 3/4" front-flush	25 bar	-10 to +150 °C
	with souble seal	40 bar	-10 to +100 °C
576	G 1" front-flush with souble seal	40 bar	-10 to +100 °C
603	Taper socket DN 20 DIN 11851 form SC/SD	40 bar	-10 to +140 °C
604	Taper socket DN 25 DIN 11851 form SC/SD	40 bar	-10 to +140 °C
605	Taper socket DN 32 DIN 11851 form SC/SD	40 bar	-10 to +140 °C
606	Taper socket DN 40 DIN 11851 form SC/SD	40 bar	-10 to +140 °C
607	Taper socket DN 50 DIN 11851 form SC/SD	25 bar	-10 to +140 °C
612	Clamp DN 10/15/20 DIN 32676 row A	25 bar	-10 to +140 °C
613	Clamp DN 25/32/40 DIN 32676 row A	25 bar	-10 to +140 °C
616	Clamp DN 50 DIN 32676 row A	16 bar	-10 to +140 °C
652	Tank connection with grooved union	25	Up to 150 °C
	nut DN 25	40	Up to 100 °C
685	VARIVENT connection DN 32/25	25	Depends on seal material

Data for pressure and temperature range according to DIN standard. The temperature range depends on the sealing material and the pressure range.

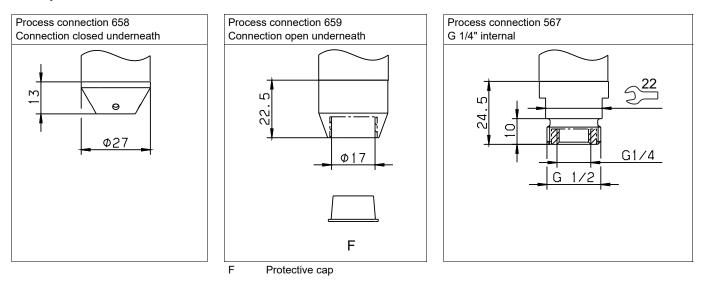
Delivery address: Mackenrodtstraße 14 36039 Fulda, Germany Postal address: 36035 Fulda, Germany Phone: +49 661 6003-0 Fax: +49 661 6003-607 Email: mail@jumo.net Internet: www.jumo.net JUMO UK LTD JUMO House Temple Bank, Riverway Harlow, Essex, CM20 2DY, UK Phone: +44 1279 63 55 33 Fax: +44 1279 62 50 29 Email: sales@jumo.co.uk Internet: www.jumo.co.uk JUMO Process Control, Inc. 6724 Joy Road East Syracuse, NY 13057, USA Phone: +1 315 437 5866 Fax: +1 315 437 5860 Email: info.us@jumo.net Internet: www.jumousa.com



Data Sheet 404753

Page 10/14

Level probe



Postal address: Phone: Fax: Email: Internet:

Delivery address: Mackenrodtstraße 14 36039 Fulda, Germany 36035 Fulda, Germany +49 661 6003-0 +49 661 6003-607 mail@jumo.net www.jumo.net

JUMO UK LTD JUMO House Temple Bank, Riverway Harlow, Essex, CM20 2DY, UK Phone: +44 1279 63 55 33 Fax: +44 1279 62 50 29 Email: sales@jumo.co.uk Internet: www.jumo.co.uk

JUMO Process Control, Inc. 6724 Joy Road East Syracuse, NY 13057, USA Phone: +1 315 437 5866 Fax: +1 315 437 5860 Fax: Email: info.us@jumo.net Internet: www.jumousa.com



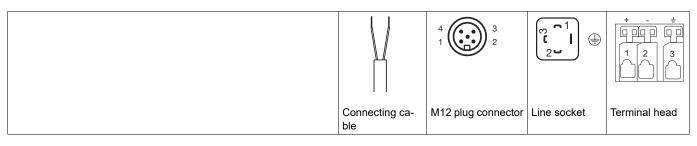
Data Sheet 404753

Page 11/14

Connection elements

The connection elements in the data sheet provide information on product selection.

For the electrical connection, only use the installation instructions or the operating manual.



Terminal assignment

Designation	Description	Assignment ^a			
4 to 20 mA, two-wire, voltage supply DC 11 to 28 V intrinsically safe	U _B /S+ 0 V/S-	WH (White) GY (Grey)	1 BN (Brown) 3 BU (Blue)	1 2	1 2
Potential equilibration (FE)	Ē		2	b (I)	³ <u>–</u>
Screen: A shielded cable must be used for the connection! The shield must be grounded on both sides!		ВК			

а The color coding is only valid for A-coded standard cables!

b Symbol on line socket

Fax: Email: Internet:

Delivery address: Mackenrodtstraße 14 36039 Fulda, Germany Postal address: 36035 Fulda, Germany Phone: +49 661 6003-0 +49 661 6003-607 mail@jumo.net www.jumo.net

JUMO UK LTD JUMO House Temple Bank, Riverway Harlow, Essex, CM20 2DY, UK Phone: +44 1279 63 55 33 Fax: +44 1279 62 50 29 Email: sales@jumo.co.uk Internet: www.jumo.co.uk

JUMO Process Control, Inc. 6724 Joy Road East Syracuse, NY 13057, USA Phone: +1 315 437 5866 Fax: +1 315 437 5860 Email: info.us@jumo.net Internet: www.jumousa.com



Data Sheet 404753

Page 12/14

Order details

	(1)	Basic type
404753/000		JUMO dTRANS p33 – Pressure transmitter or level probe for use in hazardous areas
404753/004		JUMO dTRANS p33 – Pressure transmitter or level probe for use in hazardous areas,
		for elevated medium temperatures up to 200 °C ^a
	(2)	Input
451		0 to 0.25 bar relative pressure
452		0 to 0.4 bar relative pressure
453		0 to 0.6 bar relative pressure
454		0 to 1 bar relative pressure
455		0 to 1.6 bar relative pressure
456		0 to 2.5 bar relative pressure
457		0 to 4 bar relative pressure
458		0 to 6 bar relative pressure
459		0 to 10 bar relative pressure
460		0 to 16 bar relative pressure
461		0 to 25 bar relative pressure
462		0 to 40 bar relative pressure
463		0 to 60 bar relative pressure
464		0 to 100 bar relative pressure
465		0 to 160 bar relative pressure
466		0 to 250 bar relative pressure
467		0 to 400 bar relative pressure
468		0 to 600 bar relative pressure
475		-0.25 to 0 bar relative pressure
476		-0.4 to 0 bar relative pressure
477		-0.6 to 0 bar relative pressure
478		-1 to 0 bar relative pressure
479		-1 to +0.6 bar relative pressure
480		-1 to +1.5 bar relative pressure
481		-1 to +3 bar relative pressure
482		-1 to +5 bar relative pressure
483		-1 to +9 bar relative pressure
484		-1 to +15 bar relative pressure
485		-1 to +24 bar relative pressure
487		0 to 0.6 bar absolute pressure
488		0 to 1 bar absolute pressure
489		0 to 1.6 bar absolute pressure
490		0 to 2.5 bar absolute pressure
491		0 to 4 bar absolute pressure
492		0 to 6 bar absolute pressure
493		0 to 10 bar absolute pressure
494		0 to 16 bar absolute pressure
495		0 to 25 bar absolute pressure
998		Special range absolute pressure
999		Special range relative pressure
	(3)	Output
405		4 to 20 mA, two-wire
	(4)	Process connection
502		G 1/4" to DIN EN 837
504		G 1/2" to DIN EN 837

Delivery address: Mackenrodtstraße 14 36039 Fulda, Germany 36035 Fulda, Germany Postal address: Phone: +49 661 6003-0 Fax: +49 661 6003-607 Email: mail@jumo.net Internet: www.jumo.net

JUMO UK LTD JUMO House Temple Bank, Riverway Harlow, Essex, CM20 2DY, UK Phone: +44 1279 63 55 33 Fax: +44 1279 62 50 29 Email: sales@jumo.co.uk Internet: www.jumo.co.uk

JUMO Process Control, Inc. 6724 Joy Road East Syracuse, NY 13057, USA Phone: +1 315 437 5866 +1 315 437 5860 Fax: Email: info.us@jumo.net Internet: www.jumousa.com



Data Sheet 404753

Page 13/14

511		1/4-18 NPT to DIN EN 837
512		1/2-14 NPT to DIN EN 837
523		G 1/2" to DIN 3852-11
567		Level probe: G 1/4" internal ^{b, c}
571		G 3/4" front-flush to DIN EN ISO 228-1 ^d
574		G 1/2" front-flush with double seal ^e
575		G 3/4" front-flush with double seal ^f
576		G 1" front-flush with double seal ^f
603		Taper socket with union nut to DIN 11851, DN 20 (dairy pipe fitting) ^g
604		Taper socket with union nut to DIN 11851, DN 25 (dairy pipe fitting) ^g
605		Taper socket with union nut to DIN 11851, DN 32 (dairy pipe fitting) ^g
606		Taper socket with union nut to DIN 11851, DN 40 (dairy pipe fitting) ^g
607		Taper socket with union nut to DIN 11851, DN 50 (dairy pipe fitting) ^h
612		Clamping socke DN 10, DN 15, DN 20, DIN 32676 ^h
613		Clamping socket DN 25, DN 32, DN 40, with Tri-Clamp seal Combifit International B.V., certified according to EHEDG ^h
616		Clamping socket DN 50, with Tri-Clamp seal Combifit International B.V., certified according to EHEDG ⁱ
652		Tank connection with union nut, DN 25 ^j
658		Level probe: connection closed underneath ^{b, k}
659		Level probe: connection open underneath ^{b, k}
685		VARIVENT, type F, DN 32/25, with EPDM O-ring, certified according to EHEDG ^I
	(5)	Material of process connection
20		CrNi (stainless steel)
	(6)	Electrical connection
12		Connecting cable, screened
36		M12 plug connector
61		Line socket to DIN EN 175301-803, form A
75		Terminal head
	(7)	Filling medium for measurement system
0		None
1		Silicone oil
	(8)	Calibration certificate
j		With
n		None (standard)
	(9)	Extra code
085		UKCA Ex approval
240		EAC Ex approval
406		Level probe: IP68 protection, attached cable, class 2G, zone 1 ^m
407		Level probe: IP68 protection, attached cable, class 1G, zone 0 ^{m, n}
452		Parts in contact with the medium electro-polished
624		Free of oil and grease
634		TAG number
954		Technical passport
a The basic type	404753/0	004 is not available with inputs 451, 452, 453, 454, 465, 466, 467, 468, 475, 476, 477, 487, 488, and process connec

The basic type 404753/004 is not available with inputs 451, 452, 453, 454, 465, 466, 467, 468, 475, 476, 477, 487, 488, and process connections 571, 574, 575, 603, 604, 605, 606, 607, 612, 613, 616, 652.

b The process connections 567, 658, 659 are only available with inputs 451, 452, 453, 454, 455, 456, 457, 458, 459.

С The process connection 567 is not available in conjunction with extra code 407.

d The process connection 571 is not available with inputs 463, 464, 465, 466, 467, 468 (up to 40 bar and temperature range -10 to +100 °C).

The process connection 574 is not available with inputs 451, 452, 453, 463, 464, 465, 466, 467, 468, 475, 476, 477, 487 (up to 40 bar and temperature range -10 to +100 $^{\circ}$ C). е

The process connection 574 is not available with inputs 451, 452, 453, 463, 464, 465, 466, 467, 468, 475, 476, 477, 487 (up to 40 bar and temperature range -10 to +100 °C). f

g The process connections 603, 604, 605, 606 are not available with inputs 463, 464, 465, 466, 467, 468 (up to 40 bar and temperature range -10 to +140 °C).

Delivery address:Mackenrodtstraße 14
36039 Fulda, GermanyPostal address:36035 Fulda, GermanyPhone:+49 661 6003-0Fax:+49 661 6003-607Email:mail@jumo.netInternet:www.jumo.net

JUMO UK LTD JUMO House Temple Bank, Riverway Harlow, Essex, CM20 2DY, UK Phone: +44 1279 63 55 33 Fax: +44 1279 62 50 29 Email: sales@jumo.co.uk Internet: www.jumo.co.uk JUMO Process Control, Inc. 6724 Joy Road East Syracuse, NY 13057, USA Phone: +1 315 437 5866 Fax: +1 315 437 5860 Email: info.us@jumo.net Internet: www.jumousa.com



Data Sheet 404753

Page 14/14

- ^h The process connections 607, 612, 613 are not available with inputs 462, 463, 464, 465, 466, 467, 468 (up to 25 bar and temperature range -10 to +140 °C).
- ⁱ The process connection 616 is not available with inputs 461, 462, 463, 464, 465, 466, 467, 468, 495 (up to 16 bar and temperature range -10 to +140 °C).
- ^j The process connection 652 is not available with inputs 463, 464, 465, 466, 467, 468 (up to 40 bar and temperature range -10 to +100 °C).
- ^k The process connections 658 and 659 are only available in conjunction with extra codes 406 and 407.
- ¹ The process connection 685 is not available with inputs 462, 463, 464, 465, 466, 467, 468 (up to 25 bar, temperature range depends on seal material).
- ^m For extra codes 406 and 407 information for cable length in plain text (max. 50 m); standard material: Polyethylene; electrical connection: connecting cable, screened.
- ⁿ Select the overall system on the part of the operator in such a way that a zone separation suitable for the application is ensured. This must be realized by including a protective tube and screw fittings in accordance with EN 60079-1. The requirements are described in the operating instructions.

	(1)		(2)		(3)		(4)		(5)		(6)		(7)		(8)		(9)
Order code		-		-		-		-		-		-] -		/	
Order example	404753/000	-	451	-	405	-	504	-	20	-	61	-	1	-	n	/	000

Accessories

Designation	Part no.
Terminal case with pressure compensation element	00061206
Cable holder	00061389
Pressure compensation filter for cable	00382632
Sealing screw	00333329
Ex-i repeater power supply and input isolating amplifier	00577948
2-valve block PN 420, DN 5, version 1/2-NPT/1/2-NPT	00561605
2-valve block PN 420, DN 5, version 1/2-NPT/G 1/2"	00550362

Trademark information

All trademarks and trade and company names used are the property of their rightful owners or authors.