



# Series KNX-55

#### **Technical details**

Connection G1/4, Namur Nominal size 6 mm Temperature range -30°C ... +80°C Medium Filtered, oil-free and dried compressed air according to ISO 8573-1:2010, Class 7:2:4, instrument air, free of aggressive additives. Differing the pressure dew point must be at least 10°C below lowest occurring ambient temperature. **Materials** Body: stainless steel 1.4571, seals: PU, NBR, inner parts: stainless steel 1.4305 Protection IP 65 according to EN 60529  $\langle \epsilon_{x} \rangle$ Valves in accordance with 2014/34/EU (ATEX) available. (Chapter 13)





Electrically operated spool valve. The manual override is detent and is operated by screw driver. The location pin, screws and seals are included.

### 3/2-Wege-Ventil

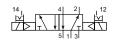


KNX-55-311-HN-xxx 3/2-way, single solenoid, mechanical spring return, NC



5/2- and 5/3-way-valves

KNX-55-511-HN-xxx 5/2-way, single solenoid, mechanical spring return



KNX-55-520-HN-xxx 5/2-way, double solenoid

Please complete: xxx = electrical option

#### **Electrical options**

Nominal voltage	Power consumption	Specifics	Plug connection*1	-ххх
24 V DC	4.2 W	Form B industrial norm		-F42

<sup>\*1</sup> Plug socket not included, suitable plug sockets see page 6-03.

#### **Technical data**

Model-no.:	KNX-55-311	KNX-55-511	KNX-55-520
Operating pressure (bar)	3 8	3 8	3 8
Pilot pressure (bar)	3 8	3 8	3 8
Flow rate (NI/min)	1280	1060	1050
Response time (ms) at 6 bar	on: 13 off: 47	on: 12 off: 74	on: 14 off: 14
Weight (kg)	0.670	0.660	0.720

Subject to change 6-01

## Valves > low temperature valves > electrically operated >

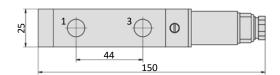
### Series KNX-55 NAMUR

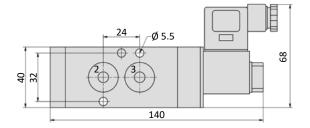




#### **Dimensions**

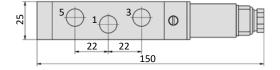
#### KNX-55-311-HN

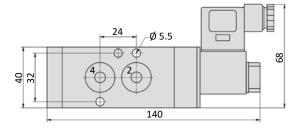


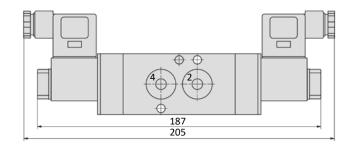


#### KNX-55-511-HN

#### KNX-55-520-HN







- 1 = pressure inlet
- 2,4 = outlets
- 3,5 = exhausts

Plug socket (not included in scope of delivery) can be repositioned by 180°. Solenoid coil can be repositioned.

#### **Accessories**



Plug sockets: page 6-14

6-02 Subject to change



## **Plug sockets**

#### Form B industrial norm

Overall width	22 mm
Contact distance	11 mm
Contacts	2P + E
Protection	IP 65 according to EN 60529 requires a flat gasket
For use with series	ICK-09, ICK-10, KMX-09, KMX-10, ICKN-55, KNX-55

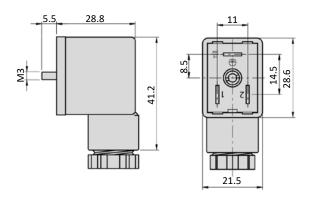


Model-no.:	28-ST-01	28-ST-04-112	28-ST-04-127	28-ST-06-112	28-ST-06-127	28-ST-06-K3-112*	28-ST-06-K3-127*
Voltage (AC/DC)	0 - 250 V	10 - 50 V	70 - 250 V	24 V	230 V	24 V	230 V
Status indicator	no	yes	yes	yes	yes	yes	yes
Protective circuit	no	no	no	yes (varistor)	yes (varistor)	yes (varistor)	yes (varistor)
Connecting cable	without	without	without	without	without	3 m	3 m
Wire cross section	max. 1.5 mm²	max. 1.5 mm²	max. 1.5 mm²	max. 1.5 mm²	max. 1.5 mm²	3 x 0.75 mm <sup>2</sup>	3 x 0.75 mm <sup>2</sup>
Ø Connecting cable	6 - 8 mm	6 - 8 mm					

<sup>\*</sup> These plug sockets are fitted with integrated flat gaskets.

#### **Dimensions**

#### Form B industrial norm



Subject to change 6-03

## **Solenoid coils**



#### Form B industrial norm

Overall width22 mmContact distance11 mmContacts2P + EProtectionIP 65 according to EN 60529 with connected plug socketDuty cycle100 %Temperature range\*-50°C ... +80°CVoltage tolerance± 10 %For use with seriesICK-09, ICK-10, KMX-09, KMX-10, ICKN-55, KNX-55

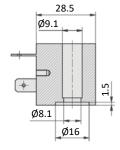


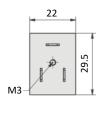
<sup>\*</sup> The max. applicable operating temperature, depends on the temperature specification of the used valve.

Model-no.:	23-SP-011-1-712		
Voltage	24 V DC		
Power consumption DC	4.2 W		
Power consumption AC	-		
Specifics	enhanced humidity resistance		

#### **Dimensions**

#### Form B industrial norm





6-04 Subject to change